Supplemental materials

Contents

- 1. Supplemental Table S1 Detailed search strategy
- 2. Supplemental Table S2a. JBI Critical Appraisal Checklist for Analytical Cross-Sectional Studies (n=24)
- 3. Supplemental Table S2b. JBI Critical Appraisal Checklist for Cohort Studies (n=7)
- 4. Supplemental Table S2c. JBI Critical Appraisal Checklist for Qualitative Research (n=3)
- 5. Supplemental Table S3 The detailed definition and explanation of each outcome
- 6.Supplemental Table S4a. Data and outcome measures of each study included in quasi meta-analysis for children's psychological adjustment
- 7. Supplemental Table S4b. Data and outcome measures of each study included in quasi meta-analysis for parental mental health
- 8. Supplemental Table S4c. Data and outcome measures of each study included in quasi meta-analysis for parenting stress
- 9. Supplemental Table S4d. Data and outcome measures of each study included in quasi meta-analysis for parent-child relationship
- 10. Supplemental Table S4e. Data and outcome measures of each study included in quasi meta-analysis for couple relationship satisfaction
- 11. Supplemental Table S4f. Data and outcome measures of each study included in quasi meta-analysis for family functioning
- 12. Supplemental Figure S5a. Sensitivity analysis for children's psychological adjustment
- 13. Supplemental Figure S5b. Sensitivity analysis for parental mental health
- 14. Supplemental Figure S5c. Sensitivity analysis for parenting stress
- 15. Supplemental Figure S5d. Sensitivity analysis for parent-child relationship
- 16. Supplemental Figure S5e. Sensitivity analysis for couple relationship satisfaction

- 17. Supplemental Figure S5f. Sensitivity analysis for family functioning
- 18. Supplemental Figure S6. Subgroup analysis for children's psychological adjustment
- 19. Supplemental Figure S7a. Funnel plot for children's psychological adjustment
- 20. Supplemental Figure S7b. Funnel plot for parental mental health
- 21. Supplemental Figure S7c. Funnel plot for parenting stress
- 22. Supplemental Figure S7d. Funnel plot for parent-child relationship
- 23. Supplemental Figure S7e. Funnel plot for couple relationship satisfaction
- 24. Supplemental Figure S7f. Funnel plot for family functioning

1.Table S1 Detailed search strategy Search strategy in each selected database: PubMed: Search April 1,2022

Number	Process	Amount
#1	("Sexual and Gender Minorities"[MeSH Terms]) AND	12252
	(1989/1/1:2022/4/1[pdat])	
#2	("lgbt*"[Title/Abstract] OR "Lesbigay"[Title/Abstract] OR	42746
	"LBG"[Title/Abstract] OR "sexual minorit*"[Title/Abstract] OR "non	
	heterosexual*"[Title/Abstract] OR "sexual dissident*"[Title/Abstract]	
	OR "glbt*"[Title/Abstract] OR "gay"[Title/Abstract] OR "men who	
	have sex with men"[Title/Abstract] OR "MSM"[Title/Abstract] OR	
	"gender minorit*"[Title/Abstract] OR "lesbian*"[Title/Abstract] OR	
	"women who have sex with women"[Title/Abstract] OR	
	"WSW"[Title/Abstract] OR "bisexual*"[Title/Abstract] OR	
	"homosexual*"[Title/Abstract] OR "queer*"[Title/Abstract]) AND	
	(1989/1/1:2022/4/1[pdat])	
#3	#1 OR #2	46889
#4	("child*"[Title/Abstract] OR "children*"[Title/Abstract] OR	1493318
	"parent*"[Title/Abstract]) AND (1989/1/1:2022/4/1[pdat])	
#5	#3 AND #4	3850
#6	("Marriage"[MeSH Terms]) AND (1989/1/1:2022/4/1[pdat])	13667
#7	("marriage*"[Title/Abstract] OR "same sex marriage*"[Title/Abstract]	21904
	OR (("register"[All Fields] OR "register s"[All Fields] OR	
	"registered"[All Fields] OR "registering"[All Fields] OR	
	"registers"[All Fields]) AND "domestic partnership*"[Title/Abstract])	
	OR "SSM"[Title/Abstract] OR "RDP"[Title/Abstract] OR "civil	
	union*"[Title/Abstract] OR "same sex relationship*"[Title/Abstract]	
	OR "same sex partner*"[Title/Abstract] OR "same sex	
	couple*"[Title/Abstract] OR "committed	
	relationship*"[Title/Abstract] OR "relationship	
	formalisation"[Title/Abstract]) AND (1989/1/1:2022/4/1[pdat])	
#8	#6 OR #7	30070
#9	#5 AND #8	259

EMBASE: Search April 1, 2022

Number	Process	Amount
#1	'sexual and gender minority'/exp AND [01-01-1989]/sd NOT	30985
	[02-04-2022]/sd AND [embase]/lim	
#2	('non heterosexual*':ab,ti OR 'sexual dissident*':ab,ti OR 'gender	37103
	minorit*':ab,ti OR lesbigay:ab,ti OR 'sexual minorit*':ab,ti OR 'men	
	who have sex with men':ab,ti OR 'women who have sex with	
	women':ab,ti OR msm:ab,ti OR wsw:ab,ti OR lesbian*:ab,ti OR	
	gay*:ab,ti OR bisexual*:ab,ti OR queer*:ab,ti OR homosexual*:ab,ti	
	OR lgb:ab,ti OR lgbt*:ab,ti OR glbt*:ab,ti) AND [embase]/lim AND	
	[01-01-1989]/sd NOT [02-04-2022]/sd	
#3	#1 OR #2	47699
#4	('parent*':ab,ti OR 'child*':ab,ti OR 'children*':ab,ti) AND	1609722
	[embase]/lim AND [01-01-1989]/sd NOT [02-04-2022]/sd	
#5	#3 AND #4	3671
#6	'same-sex marriage'/exp AND [01-01-1989]/sd NOT [02-04-2022]/sd	192
	AND [embase]/lim	
#7	('same-sex marriage*':ab,ti OR 'registered domestic partnership*:ab,ti'	4379
	OR ssm:ab,ti OR rdp:ab,ti OR 'civil union*':ab,ti OR 'same-sex	
	relationship*':ab,ti OR 'same-sex partner*':ab,ti OR 'same-sex	
	couple*':ab,ti OR 'committed relationship*':ab,ti OR 'relationship	
	formalisation':ab,ti) AND [embase]/lim AND [01-01-1989]/sd NOT	
	[02-04-2022]/sd	
#8	#6 OR #7	4487
#9	#5 AND #8	99

Web of science: Search April 1, 2022

Number	Process	Amount
#1	((((((((((((((((((((((((((((((((((((((55698
#2	((((((((((((((((((((((((((((((((((((((84175
#3	#1 OR #2	111080
#4	((TI=(child*)) OR TI=(children*)) OR TI=(parent*) AND Timespan: 1989-01-01 to 2022-04-01 (Publication Date)	945409
#5	((AB=(child*)) OR AB=(children*)) OR AB=(parent*) AND Timespan: 1989-01-01 to 2022-04-01 (Publication Date)	1543193
#6	#4 OR #5	1921405
#7	#3 AND #6	8140
#8	((((((((((((((((((((((((((((((((((((((23390
#9	((((((((((((((((((((((((((((((((((((((55919
#10	#8 OR #9	70270
#11	#7 AND #10	699

Cochrane Library: Search April 1, 2022

Number	Process	Amount
#1	MeSH descriptor: [Sexual and Gender Minorities] explode all trees	181
#2	(LGBT* OR Lesbigay OR LBG OR (Sexual Minorit*) OR	4522
	Non-Heterosexual* OR (Sexual Dissident*) OR GLBT* OR Gay* OR	
	MSM OR (Men Who Have Sex With Men) OR (Gender Minorit*) OR	
	Lesbian* OR (Women Who Have Sex With Women) OR WSW OR	
	Bisexual* OR Homosexual* OR Queer*):ti,ab,kw with Cochrane	
	Library publication date from Jan 1989 to Apr 2022	
#3	#1 OR #2	4540
#4	(child* OR children* OR parent*):ti,ab,kw with Cochrane Library	191729
	publication date from Jan 1989 to Apr 2022	
#5	#3 AND #4	528
#6	MeSH descriptor: [Marriage] explode all trees	288
#7	(marriage* OR (Same sex marriage*) OR (registered domestic	2982
	partnership*) OR SSM OR RDP OR (civil union*) OR (Same sex	
	relationship*) OR (Same sex partner*) OR (Same sex couple*) OR	
	(committed relationship*) OR (relationship formalisation)):ti,ab,kw with	
	Cochrane Library publication date from Jan 1989 to Apr 2022	
#8	#6 OR #7	2982
#9	#5 AND #8	46

APA PsycNet: Search April 1, 2022

Number	Process	Amount
1	Title: Sexual AND Title: Gender Minorit* OR Title: LGBT* OR Title: Lesbigay OR Title: LBG OR Title: Sexual Minorit* OR Title: Non-Heterosexual* OR Title: SexualDissident* OR Title: GLBT* OR Title: Gay* OR Title: Men Who Have Sex With Men OR Title: MSM OR Title: Gender Minorit* OR Title: Lesbian* OR Title: Women Who Have Sex With Women OR Title: WSW OR Title: Bisexual* OR Title: Homosexual* OR Title: Queer* AND Year: 1989 To 2022	1,847
2	9,406 Results for Abstract: Sexual AND Abstract: Gender Minorit* OR Abstract: LGBT* OR Abstract: Lesbigay OR Abstract: LBG OR Abstract: Sexual Minorit* OR Abstract: Non-Heterosexual* OR Abstract: Sexual Dissident* OR Abstract: GLBT* OR Abstract: Gay* OR Abstract: Men Who Have Sex With Men OR Abstract: MSM OR Abstract: Gender Minorit* OR Abstract: Lesbian* OR Abstract: Women Who Have Sex With Women OR Abstract: Homosexual* OR Abstract: Queer* AND Year: 1989 To 2022	9406
3	3,492 Results for Keywords: Sexual AND Keywords: Gender Minorit* OR Keywords: LGBT* OR Keywords: Lesbigay OR Keywords: LBG OR Keywords: Sexual Minorit* OR Keywords: Non-Heterosexual* OR	3492

Gay* OR Keywords: Men Who Have Sex With Men OR Keywords: MSM OR Keywords: Gender Minorit* OR Keywords: Lesbian* OR Keywords: Women Who Have Sex With Women OR Keywords: Homosexual* OR Keywords: Queer* AND Year: 1989 To 2022 4		Keywords: Sexual Dissident* OR Keywords: GLBT* OR Keywords:	
Keywords: Women Who Have Sex With Women OR Keywords: Homosexual* OR Keywords: Queer* AND Year: 1989 To 2022 1 OR 2 OR 3 9997 Title: child* OR Title: children* OR Title: parent* AND Year: 1989 To 2022 Abstract: child* OR Abstract: children* OR Abstract: parent* AND Year: 1989 To 2022 Keywords: child* OR Keywords: children* OR Keywords: parent* AND Year: 1989 To 2022 Keywords: child* OR Keywords: children* OR Keywords: parent* AND Year: 1989 To 2022 Sor 6 OR 7 AND Year: 1989 To 2022 Index Terms: {Same Sex Marriage} OR Title: Marriage* OR Title: registered domestic partnership* OR Title: SSM OR Title: Same sex partner* OR Title: Same sex relationship* OR Title: civil union* OR Title: Same sex relationship* OR Title: committed relationship* OR Title: registered domestic partnership* OR Abstract: Same sex relationship* OR Abstract: registered domestic partnership* OR Abstract: Same sex relationship* OR Abstract: same sex relationship* OR Abstract: registered domestic partnership* OR Abstract: Same sex relationship* OR Abstract: civil union* OR Abstract: Same sex relationship* OR Abstract: relationship formalisation AND Year: 1989 To 2022 Index Terms: {Same Sex Marriage} OR Keywords: Marriage* OR Keywords: registered domestic partnership* OR Keywords: SSM OR Keywords: RDP OR Keywords: civil union* OR Keywords: SSM OR Keywords: RDP OR Keywords: civil union* OR Keywords: Same sex relationship* OR Keywords: Same sex relationship* OR Keywords: Same sex couple* OR Keywords: Same sex relationship* OR Keywords: Same sex couple* OR Keywords: Same sex relationship* OR Keywords: Same sex couple* OR Keywords: Committed relationship* OR Keywords: relationship formalisation AND Year: 1989 To 2022 Index Terms: {Same Sex Marriage} OR Keywords: Committed relationship* OR Keywords: relationship formalisation AND Year: 1989 To 2022		Gay* OR Keywords: Men Who Have Sex With Men OR Keywords:	
Homosexual* OR Keywords: Queer* AND Year: 1989 To 2022 1 1 OR 2 OR 3 9997 Title: child* OR Title: children* OR Title: parent* AND Year: 1989 To 2022 Abstract: child* OR Abstract: children* OR Abstract: parent* AND 30,389 Year: 1989 To 2022 Keywords: child* OR Keywords: children* OR Keywords: parent* AND Year: 1989 To 2022 Source of Comments of Co		MSM OR Keywords: Gender Minorit* OR Keywords: Lesbian* OR	
Title: child* OR Title: children* OR Title: parent* AND Year: 1989 To 2022 Abstract: child* OR Abstract: children* OR Abstract: parent* AND Year: 1989 To 2022 Keywords: child* OR Keywords: children* OR Keywords: parent* AND AND Year: 1989 To 2022 Source of the temperature of		Keywords: Women Who Have Sex With Women OR Keywords:	
Title: child* OR Title: children* OR Title: parent* AND Year: 1989 To 2022 Abstract: child* OR Abstract: children* OR Abstract: parent* AND Year: 1989 To 2022 Keywords: child* OR Keywords: children* OR Keywords: parent* AND Year: 1989 To 2022 Source of Common Strain Strai		Homosexual* OR Keywords: Queer* AND Year: 1989 To 2022	
Abstract: child* OR Abstract: children* OR Abstract: parent* AND Year: 1989 To 2022 Keywords: child* OR Keywords: children* OR Keywords: parent* 22,810 AND Year: 1989 To 2022 Sone or 7 32,358 John Sone Sex Marriage or Title: Marriage* OR Title: registered domestic partnership* OR Title: SSM OR Title: RDP OR Title: civil union* OR Title: Same sex relationship* OR Title: relationship formalisation AND Year: 1989 To 2022 Index Terms: {Same Sex Marriage} OR Abstract: Marriage* OR Abstract: registered domestic partnership* OR Abstract: SSM OR Abstract: RDP OR Abstract: civil union* OR Abstract: SSM OR Abstract: RDP OR Abstract: civil union* OR Abstract: SSM OR Abstract: RDP OR Abstract: civil union* OR Abstract: committed relationship* OR Abstract: registered domestic partnership* OR Abstract: committed relationship* OR Abstract: relationship formalisation AND Year: 1989 To 2022 Index Terms: {Same Sex Marriage} OR Keywords: Marriage* OR Keywords: registered domestic partnership* OR Keywords: SSM OR Keywords: registered domestic partnership* OR Keywords: SSM OR Keywords: RDP OR Keywords: civil union* OR Keywords: SSM OR Keywords: RDP OR Keywords: civil union* OR Keywords: Same sex relationship* OR Keywords: Same sex relationship* OR Keywords: Same sex couple* OR Keywords: committed relationship* OR Keywords: relationship formalisation AND Year: 1989 To 2022 13 10 OR 11 OR 12 2154	4	1 OR 2 OR 3	9997
Abstract: child* OR Abstract: children* OR Abstract: parent* AND Year: 1989 To 2022 Keywords: child* OR Keywords: children* OR Keywords: parent* 22,810 AND Year: 1989 To 2022 Son 6 OR 7 Index Terms: {Same Sex Marriage} OR Title: Marriage* OR Title: registered domestic partnership* OR Title: SSM OR Title: RDP OR Title: civil union* OR Title: Same sex relationship* OR Title: relationship formalisation AND Year: 1989 To 2022 Index Terms: {Same Sex Marriage} OR Abstract: Marriage* OR Abstract: registered domestic partnership* OR Abstract: SSM OR Abstract: RDP OR Abstract: civil union* OR Abstract: Same sex relationship* OR Abstract: RDP OR Abstract: civil union* OR Abstract: Same sex relationship* OR Abstract: relationship* OR Abstract: civil union* OR Abstract: committed relationship* OR Abstract: relationship formalisation AND Year: 1989 To 2022 Index Terms: {Same Sex Marriage} OR Keywords: Marriage* OR Keywords: registered domestic partnership* OR Keywords: SSM OR Keywords: registered domestic partnership* OR Keywords: SSM OR Keywords: RDP OR Keywords: civil union* OR Keywords: Same sex relationship* OR Keywords: Same sex couple* OR Keywords: committed relationship* OR Keywords: relationship formalisation AND Year: 1989 To 2022 Index Terms: {Same Sex Marriage} OR Keywords: Committed relationship* OR Keywords: relationship formalisation AND Year: 1989 To 2022	5	Title: child* OR Title: children* OR Title: parent* AND Year: 1989 To	14,033
Year: 1989 To 2022 Keywords: child* OR Keywords: children* OR Keywords: parent* 22,810 AND Year: 1989 To 2022 5 OR 6 OR 7 4 AND 8 Index Terms: {Same Sex Marriage} OR Title: Marriage* OR Title: registered domestic partnership* OR Title: SSM OR Title: Same sex partner* OR Title: Same sex couple* OR Title: committed relationship* OR Title: relationship formalisation AND Year: 1989 To 2022 Index Terms: {Same Sex Marriage} OR Abstract: Marriage* OR Abstract: registered domestic partnership* OR Abstract: SSM OR Abstract: RDP OR Abstract: civil union* OR Abstract: Same sex relationship* OR Abstract: civil union* OR Abstract: committed relationship* OR Abstract: relationship formalisation AND Year: 1989 To 2022 Index Terms: {Same Sex Marriage} OR Keywords: Marriage* OR Keywords: registered domestic partnership* OR Abstract: committed relationship* OR Abstract: relationship formalisation AND Year: 1989 To 2022 Index Terms: {Same Sex Marriage} OR Keywords: SSM OR Keywords: RDP OR Keywords: civil union* OR Keywords: SSM OR Keywords: RDP OR Keywords: civil union* OR Keywords: Same sex relationship* OR Keywords: committed relationship* OR Keywords: relationship formalisation AND Year: 1989 To 2022 13 10 OR 11 OR 12 2154		2022	
Keywords: child* OR Keywords: children* OR Keywords: parent* AND Year: 1989 To 2022 8 5 OR 6 OR 7 32,358 9 4 AND 8 1650 Index Terms: {Same Sex Marriage} OR Title: Marriage* OR Title: registered domestic partnership* OR Title: SSM OR Title: RDP OR Title: civil union* OR Title: Same sex relationship* OR Title: Same sex partner* OR Title: Same sex couple* OR Title: committed relationship* OR Title: registered domestic partnership* OR Abstract: Marriage* OR Abstract: registered domestic partnership* OR Abstract: SSM OR Abstract: RDP OR Abstract: civil union* OR Abstract: Same sex relationship* OR Abstract: civil union* OR Abstract: committed relationship* OR Abstract: relationship formalisation AND Year: 1989 To 2022 12 Index Terms: {Same Sex Marriage} OR Keywords: Marriage* OR Keywords: registered domestic partnership* OR Keywords: SSM OR Keywords: RDP OR Keywords: civil union* OR Keywords: Same sex relationship* OR Keywords: civil union* OR Keywords: Same sex relationship* OR Keywords: civil union* OR Keywords: Committed relationship* OR Keywords: relationship formalisation AND Year: 1989 To 2022 13 10 OR 11 OR 12 2154	6	Abstract: child* OR Abstract: children* OR Abstract: parent* AND	30,389
AND Year: 1989 To 2022 8 5 OR 6 OR 7 32,358 9 4 AND 8 1650 10 Index Terms: {Same Sex Marriage} OR Title: Marriage* OR Title: registered domestic partnership* OR Title: SSM OR Title: RDP OR Title: civil union* OR Title: Same sex relationship* OR Title: Same sex partner* OR Title: Same sex couple* OR Title: committed relationship* OR Title: relationship formalisation AND Year: 1989 To 2022 11 Index Terms: {Same Sex Marriage} OR Abstract: Marriage* OR Abstract: RDP OR Abstract: civil union* OR Abstract: SSM OR Abstract: RDP OR Abstract: civil union* OR Abstract: Same sex relationship* OR Abstract: Same sex couple* OR Abstract: committed relationship* OR Abstract: relationship formalisation AND Year: 1989 To 2022 12 Index Terms: {Same Sex Marriage} OR Keywords: Marriage* OR Keywords: registered domestic partnership* OR Keywords: SSM OR Keywords: RDP OR Keywords: civil union* OR Keywords: Same sex relationship* OR Keywords: Same sex relationship* OR Keywords: Same sex relationship* OR Keywords: Same sex couple* OR Keywords: committed relationship* OR Keywords: relationship formalisation AND Year: 1989 To 2022 13 10 OR 11 OR 12 2154		Year: 1989 To 2022	
9 4 AND 8 1650 10 Index Terms: {Same Sex Marriage} OR Title: Marriage* OR Title: registered domestic partnership* OR Title: SSM OR Title: RDP OR Title: civil union* OR Title: Same sex relationship* OR Title: Same sex partner* OR Title: Same sex couple* OR Title: committed relationship* OR Title: relationship formalisation AND Year: 1989 To 2022 11 Index Terms: {Same Sex Marriage} OR Abstract: Marriage* OR Abstract: registered domestic partnership* OR Abstract: SSM OR Abstract: RDP OR Abstract: civil union* OR Abstract: Same sex relationship* OR Abstract: Same sex couple* OR Abstract: committed relationship* OR Abstract: relationship formalisation AND Year: 1989 To 2022 12 Index Terms: {Same Sex Marriage} OR Keywords: Marriage* OR Keywords: registered domestic partnership* OR Keywords: SSM OR Keywords: RDP OR Keywords: civil union* OR Keywords: Same sex relationship* OR Keywords: civil union* OR Keywords: Same sex relationship* OR Keywords: relationship formalisation AND Year: 1989 To 2022 13 10 OR 11 OR 12 2154	7	Keywords: child* OR Keywords: children* OR Keywords: parent*	22,810
10 Index Terms: {Same Sex Marriage} OR Title: Marriage* OR Title: registered domestic partnership* OR Title: SSM OR Title: RDP OR Title: civil union* OR Title: Same sex relationship* OR Title: Same sex partner* OR Title: Same sex couple* OR Title: committed relationship* OR Title: relationship formalisation AND Year: 1989 To 2022 11 Index Terms: {Same Sex Marriage} OR Abstract: Marriage* OR Abstract: registered domestic partnership* OR Abstract: SSM OR Abstract: RDP OR Abstract: civil union* OR Abstract: Same sex relationship* OR Abstract: Same sex couple* OR Abstract: committed relationship* OR Abstract: relationship formalisation AND Year: 1989 To 2022 12 Index Terms: {Same Sex Marriage} OR Keywords: Marriage* OR Keywords: registered domestic partnership* OR Keywords: SSM OR Keywords: RDP OR Keywords: civil union* OR Keywords: Same sex relationship* OR Keywords: civil union* OR Keywords: Same sex relationship* OR Keywords: Same sex couple* OR Keywords: committed relationship* OR Keywords: relationship formalisation AND Year: 1989 To 2022 13 10 OR 11 OR 12 2154		AND Year: 1989 To 2022	
Index Terms: {Same Sex Marriage} OR Title: Marriage* OR Title: registered domestic partnership* OR Title: SSM OR Title: RDP OR Title: civil union* OR Title: Same sex relationship* OR Title: Same sex partner* OR Title: Same sex couple* OR Title: committed relationship* OR Title: relationship formalisation AND Year: 1989 To 2022 Index Terms: {Same Sex Marriage} OR Abstract: Marriage* OR Abstract: registered domestic partnership* OR Abstract: SSM OR Abstract: RDP OR Abstract: civil union* OR Abstract: Same sex relationship* OR Abstract: Same sex couple* OR Abstract: committed relationship* OR Abstract: relationship formalisation AND Year: 1989 To 2022 Index Terms: {Same Sex Marriage} OR Keywords: Marriage* OR Keywords: registered domestic partnership* OR Keywords: SSM OR Keywords: RDP OR Keywords: civil union* OR Keywords: Same sex relationship* OR Keywords: Same sex couple* OR Keywords: committed relationship* OR Keywords: relationship formalisation AND Year: 1989 To 2022 13	8	5 OR 6 OR 7	32,358
registered domestic partnership* OR Title: SSM OR Title: RDP OR Title: civil union* OR Title: Same sex relationship* OR Title: Same sex partner* OR Title: Same sex couple* OR Title: committed relationship* OR Title: relationship formalisation AND Year: 1989 To 2022 Index Terms: {Same Sex Marriage} OR Abstract: Marriage* OR Abstract: registered domestic partnership* OR Abstract: SSM OR Abstract: RDP OR Abstract: civil union* OR Abstract: Same sex relationship* OR Abstract: Same sex couple* OR Abstract: committed relationship* OR Abstract: relationship formalisation AND Year: 1989 To 2022 Index Terms: {Same Sex Marriage} OR Keywords: Marriage* OR Keywords: registered domestic partnership* OR Keywords: SSM OR Keywords: RDP OR Keywords: civil union* OR Keywords: Same sex relationship* OR Keywords: Same sex couple* OR Keywords: committed relationship* OR Keywords: relationship formalisation AND Year: 1989 To 2022 13 10 OR 11 OR 12 2154	9	4 AND 8	1650
Title: civil union* OR Title: Same sex relationship* OR Title: Same sex partner* OR Title: Same sex couple* OR Title: committed relationship* OR Title: relationship formalisation AND Year: 1989 To 2022 Index Terms: {Same Sex Marriage} OR Abstract: Marriage* OR Abstract: registered domestic partnership* OR Abstract: SSM OR Abstract: RDP OR Abstract: civil union* OR Abstract: Same sex relationship* OR Abstract: Same sex couple* OR Abstract: committed relationship* OR Abstract: relationship formalisation AND Year: 1989 To 2022 Index Terms: {Same Sex Marriage} OR Keywords: Marriage* OR Keywords: registered domestic partnership* OR Keywords: SSM OR Keywords: RDP OR Keywords: civil union* OR Keywords: Same sex relationship* OR Keywords: Same sex couple* OR Keywords: committed relationship* OR Keywords: relationship formalisation AND Year: 1989 To 2022 13 10 OR 11 OR 12 2154	10	Index Terms: {Same Sex Marriage} OR Title: Marriage* OR Title:	341
partner* OR Title: Same sex couple* OR Title: committed relationship* OR Title: relationship formalisation AND Year: 1989 To 2022 Index Terms: {Same Sex Marriage} OR Abstract: Marriage* OR Abstract: registered domestic partnership* OR Abstract: SSM OR Abstract: RDP OR Abstract: civil union* OR Abstract: Same sex relationship* OR Abstract: Same sex couple* OR Abstract: committed relationship* OR Abstract: relationship formalisation AND Year: 1989 To 2022 Index Terms: {Same Sex Marriage} OR Keywords: Marriage* OR Keywords: registered domestic partnership* OR Keywords: SSM OR Keywords: RDP OR Keywords: civil union* OR Keywords: Same sex relationship* OR Keywords: Same sex couple* OR Keywords: committed relationship* OR Keywords: relationship formalisation AND Year: 1989 To 2022 13 10 OR 11 OR 12 2154		registered domestic partnership* OR Title: SSM OR Title: RDP OR	
OR Title: relationship formalisation AND Year: 1989 To 2022 Index Terms: {Same Sex Marriage} OR Abstract: Marriage* OR Abstract: registered domestic partnership* OR Abstract: SSM OR Abstract: RDP OR Abstract: civil union* OR Abstract: Same sex relationship* OR Abstract: Same sex couple* OR Abstract: committed relationship* OR Abstract: relationship formalisation AND Year: 1989 To 2022 Index Terms: {Same Sex Marriage} OR Keywords: Marriage* OR Keywords: registered domestic partnership* OR Keywords: SSM OR Keywords: RDP OR Keywords: civil union* OR Keywords: Same sex relationship* OR Keywords: Same sex couple* OR Keywords: committed relationship* OR Keywords: relationship formalisation AND Year: 1989 To 2022 13 10 OR 11 OR 12 2154		Title: civil union* OR Title: Same sex relationship* OR Title: Same sex	
Index Terms: {Same Sex Marriage} OR Abstract: Marriage* OR Abstract: registered domestic partnership* OR Abstract: SSM OR Abstract: RDP OR Abstract: civil union* OR Abstract: Same sex relationship* OR Abstract: Same sex couple* OR Abstract: committed relationship* OR Abstract: relationship formalisation AND Year: 1989 To 2022 Index Terms: {Same Sex Marriage} OR Keywords: Marriage* OR Keywords: registered domestic partnership* OR Keywords: SSM OR Keywords: RDP OR Keywords: civil union* OR Keywords: Same sex relationship* OR Keywords: Same sex couple* OR Keywords: committed relationship* OR Keywords: relationship formalisation AND Year: 1989 To 2022 13 10 OR 11 OR 12 2154		partner* OR Title: Same sex couple* OR Title: committed relationship*	
Abstract: registered domestic partnership* OR Abstract: SSM OR Abstract: RDP OR Abstract: civil union* OR Abstract: Same sex relationship* OR Abstract: Same sex couple* OR Abstract: committed relationship* OR Abstract: relationship formalisation AND Year: 1989 To 2022 Index Terms: {Same Sex Marriage} OR Keywords: Marriage* OR Keywords: registered domestic partnership* OR Keywords: SSM OR Keywords: RDP OR Keywords: civil union* OR Keywords: Same sex relationship* OR Keywords: Same sex couple* OR Keywords: committed relationship* OR Keywords: relationship formalisation AND Year: 1989 To 2022 13 10 OR 11 OR 12 2154		OR Title: relationship formalisation AND Year: 1989 To 2022	
Abstract: RDP OR Abstract: civil union* OR Abstract: Same sex relationship* OR Abstract: Same sex couple* OR Abstract: committed relationship* OR Abstract: relationship formalisation AND Year: 1989 To 2022 Index Terms: {Same Sex Marriage} OR Keywords: Marriage* OR Keywords: registered domestic partnership* OR Keywords: SSM OR Keywords: RDP OR Keywords: civil union* OR Keywords: Same sex relationship* OR Keywords: Same sex couple* OR Keywords: committed relationship* OR Keywords: relationship formalisation AND Year: 1989 To 2022 13 10 OR 11 OR 12 2154	11	Index Terms: {Same Sex Marriage} OR Abstract: Marriage* OR	1,504
relationship* OR Abstract: Same sex couple* OR Abstract: committed relationship* OR Abstract: relationship formalisation AND Year: 1989 To 2022 Index Terms: {Same Sex Marriage} OR Keywords: Marriage* OR Keywords: registered domestic partnership* OR Keywords: SSM OR Keywords: RDP OR Keywords: civil union* OR Keywords: Same sex relationship* OR Keywords: Same sex couple* OR Keywords: committed relationship* OR Keywords: relationship formalisation AND Year: 1989 To 2022 13 10 OR 11 OR 12 2154		Abstract: registered domestic partnership* OR Abstract: SSM OR	
relationship* OR Abstract: relationship formalisation AND Year: 1989 To 2022 Index Terms: {Same Sex Marriage} OR Keywords: Marriage* OR Keywords: registered domestic partnership* OR Keywords: SSM OR Keywords: RDP OR Keywords: civil union* OR Keywords: Same sex relationship* OR Keywords: Same sex couple* OR Keywords: committed relationship* OR Keywords: relationship formalisation AND Year: 1989 To 2022 13 10 OR 11 OR 12 2154		Abstract: RDP OR Abstract: civil union* OR Abstract: Same sex	
To 2022 Index Terms: {Same Sex Marriage} OR Keywords: Marriage* OR Keywords: registered domestic partnership* OR Keywords: SSM OR Keywords: RDP OR Keywords: civil union* OR Keywords: Same sex relationship* OR Keywords: Same sex couple* OR Keywords: committed relationship* OR Keywords: relationship formalisation AND Year: 1989 To 2022 13 10 OR 11 OR 12 2154		relationship* OR Abstract: Same sex couple* OR Abstract: committed	
Index Terms: {Same Sex Marriage} OR Keywords: Marriage* OR Keywords: registered domestic partnership* OR Keywords: SSM OR Keywords: RDP OR Keywords: civil union* OR Keywords: Same sex relationship* OR Keywords: Same sex couple* OR Keywords: committed relationship* OR Keywords: relationship formalisation AND Year: 1989 To 2022 13 10 OR 11 OR 12 2154		relationship* OR Abstract: relationship formalisation AND Year: 1989	
Keywords: registered domestic partnership* OR Keywords: SSM OR Keywords: RDP OR Keywords: civil union* OR Keywords: Same sex relationship* OR Keywords: Same sex couple* OR Keywords: committed relationship* OR Keywords: relationship formalisation AND Year: 1989 To 2022 13 10 OR 11 OR 12 2154		To 2022	
Keywords: RDP OR Keywords: civil union* OR Keywords: Same sex relationship* OR Keywords: Same sex couple* OR Keywords: committed relationship* OR Keywords: relationship formalisation AND Year: 1989 To 2022 13 10 OR 11 OR 12 2154	12	Index Terms: {Same Sex Marriage} OR Keywords: Marriage* OR	1,172
relationship* OR Keywords: Same sex couple* OR Keywords: committed relationship* OR Keywords: relationship formalisation AND Year: 1989 To 2022 13 10 OR 11 OR 12 2154		Keywords: registered domestic partnership* OR Keywords: SSM OR	
committed relationship* OR Keywords: relationship formalisation AND Year: 1989 To 2022 13 10 OR 11 OR 12 2154		Keywords: RDP OR Keywords: civil union* OR Keywords: Same sex	
Year: 1989 To 2022 13 10 OR 11 OR 12 2154		relationship* OR Keywords: Same sex couple* OR Keywords:	
13 10 OR 11 OR 12 2154		committed relationship* OR Keywords: relationship formalisation AND	
		Year: 1989 To 2022	
14 9 AND 13 91	13	10 OR 11 OR 12	2154
	14	9 AND 13	91

2. Table S2a. JBI Critical Appraisal Checklist for Analytical Cross-Sectional Studies (n=24)

Author(year)	1. Were the criteria for inclusion in the sample clearly defined?	2. Were the study subjects and the setting described in detail?	3. Was the exposure measured in a valid and reliable way?	4. Were objective, standard criteria used for measurement of the condition?	5. Were confounding factors identified?	6. Were strategies to deal with confounding factors stated?	7. Were the outcomes measured in a valid and reliable way?	8. Was appropriate statistical analysis used?	Score percentage (%)	Risk of bias (low/ moderate/ high)
Bos (2018) ³²	√	√		√	×	√		√	88	low
Crouch (2014) ³⁸	\checkmark	\checkmark	\checkmark	\checkmark	\checkmark	\checkmark	\checkmark	\checkmark	100	low
Reczek (2018) ³⁷	X	\checkmark	\checkmark	X	\checkmark	\checkmark	\checkmark	\checkmark	75	low
Bos (2016) ⁴⁰	×	\checkmark	×	X	\checkmark	\checkmark	\checkmark	\checkmark	63	moderate
Baiocco (2018) ²⁸	×	\checkmark	\checkmark	\checkmark	×	\checkmark	\checkmark	\checkmark	75	low
Cenegy (2017) ¹⁹	×	\checkmark	\checkmark	X	\checkmark	\checkmark	\checkmark	\checkmark	75	low
Solomon (2004) ⁵³	X	\checkmark	\checkmark	X	X	\checkmark	×	\checkmark	50	moderate
Golombok (2014) ³⁵	\checkmark	\checkmark	\checkmark	\checkmark	\checkmark	\checkmark	\checkmark	\checkmark	100	low
Averett (2009) ²⁵	\checkmark	\checkmark	×	\checkmark	\checkmark	\checkmark	\checkmark	\checkmark	88	low
Calzo (2019) ¹⁸	X	\checkmark	\checkmark	\checkmark	\checkmark	\checkmark	\checkmark	\checkmark	88	low
Boertien (2019) ⁴⁴	\checkmark	\checkmark	×	\checkmark	\checkmark	\checkmark	\checkmark	\checkmark	88	low
Watkins (2018) ⁴⁶	\checkmark	\checkmark	×	\checkmark	\checkmark	\checkmark	\checkmark	\checkmark	88	low
Bos $(2010)^{29}$	×	\checkmark	×	\checkmark	\checkmark	\checkmark	\checkmark	\checkmark	75	low
Carnaghi (2018) ⁴¹	×	\checkmark	\checkmark	X	X	X	\checkmark	\checkmark	50	moderate
Sullins (2015) ³⁹	X	\checkmark	X	\checkmark	\checkmark	\checkmark	\checkmark	\checkmark	75	low

Kabátek (2021) ⁴⁵	×	\checkmark	\checkmark	×	\checkmark	\checkmark	\checkmark	\checkmark	75	low
Regnerus (2012) ²⁰	\times	\checkmark	×	×	\checkmark	\checkmark	×	\checkmark	50	moderate
Allen (2013) ⁴³	\times	\checkmark	\times	\checkmark	\checkmark	\checkmark	\checkmark	\checkmark	75	low
Farr (2010) ²⁶	\checkmark	\checkmark	\times	\checkmark	\checkmark	\checkmark	\checkmark	\checkmark	88	low
Bos $(2007)^{31}$	\checkmark	\checkmark	\times	\checkmark	\checkmark	\checkmark	\checkmark	\checkmark	88	low
Goldberg (2020) ³⁵	\checkmark	100	low							
Farr (2013) ⁵⁰	\checkmark	100	low							
Gelderen (2018) ⁴⁸	\checkmark	\checkmark	\checkmark	\checkmark	√	\checkmark	\checkmark	\checkmark	100	low

Note. **✓**= "yes", **X** = "no", "unclear", or "not applicable".

3. Table S2b. JBI Critical Appraisal Checklist for Cohort Studies (n=7)

	Were the two groups similar and	2.Were the exposures measured similarly	3.Was the exposure	4.Were	5.Were strategies to	6.Were the groups/particip ants free of the	7.Were the	8.Was the follow up time reported	9.Was follow up complete, and if not,	10.Were strategies	11.Was		Risk of
Author(year)	recruited from the same population ?	to assign people to both exposed and	measured in a valid and reliable way?	confoundi ng factors identified?	deal with confounding factors stated?	outcome at the	outcomes measured in a valid and reliable way?	and sufficient to be long enough for	were the reasons to	to address incomplete follow up utilized?	appropriate statistical analysis used?	Score percentage (%)	bias (low/ moderate/ high)
		unexposed						outcomes	and				

^{*}Risk of bias: low = score of 70% or higher, moderate = 50%–69%, high = 49% or lower.

^{*}References cited in this table correspond to the references in main text.

Supplemental material

groups?								to occur?	explored?					
G . 11														
Gartrell (2010) ³³	×	\checkmark	X	\checkmark	√	\checkmark	\checkmark	\checkmark	\checkmark	×	\checkmark	73	low	
Goldberg (2016) ⁴²	√	√	×	√	√	\checkmark	\checkmark	√	√	×	√	82	low	
Farr (2017) ⁴⁹	\checkmark	\checkmark	×	\checkmark	91	low								
Goldberg (2017) ²⁷	\checkmark	\checkmark	×	\checkmark	√	\checkmark	\checkmark	\checkmark	√	\checkmark	√	91	low	
McConnachie (2021) ³⁶	\checkmark	√	√	√	√	√	\checkmark	√	√	\checkmark	√	100	low	
Bos (2015) ³⁰	\checkmark	100	low											
Farr (2020) ⁴⁷	\checkmark	√	\checkmark	\checkmark	100	low								

Note. **✓**= "yes", **X** = "no", "unclear", or "not applicable".

^{*}Risk of bias: low = score of 70% or higher, moderate = 50%–69%, high = 49% or lower.

^{*}References cited in this table correspond to the references in main text.

4. Table S2c. JBI Critical Appraisal Checklist for Qualitative Research (n=3)

Author(year)	1. Is there congruity between the stated philosophical perspective and the research methodology?	2.Is there congruity between the research methodology and the research question or objectives?	3. Is there congruity between the research methodology and the methods used to collect data?	4. Is there congruity between the research methodology and the representation and analysis of data?	5. Is there congruity between the research methodology and the interpretation of results?	6.Is there a statement locating the researcher culturally or theoretically?	7. Is the influence of the researcher on the research, and viceversa, addressed?	8. Are participants, and their voices, adequately represented?	9. Is the research ethical according to current criteria or, for recent studies, and is there evidence of ethical approval by an appropriate body?	10. Do the conclusions drawn in the research report flow from the analysis, or interpretation, of the data?	Score percentage (%)	Risk of bias* (low/ moderate/ high)
Goldberg (2014) ⁵⁴	\checkmark	\checkmark	\checkmark	\checkmark	\checkmark	\checkmark	\checkmark	\checkmark	×	\checkmark	90	low
Goldberg (2012) ⁵²	\checkmark	\checkmark	\checkmark	\checkmark	\checkmark	×	×	√	×	\checkmark	70	low
Goldberg (2017) ⁵⁵	\checkmark	√	\checkmark	\checkmark	\checkmark	\checkmark	√	√	×	√	90	low

Note. **✓**= "yes", **X** = "no", "unclear", or "not applicable".

Supplemental material

^{*}Risk of bias: low = score of 70% or higher, moderate = 50%–69%, high = 49% or lower.

^{*}References cited in this table correspond to the references in main text.

5. Table S3. The detailed definition and explanation of each outcome

Outcomes were categorized into the following three areas including 11 themes: children's developmental outcomes (children's psychological adjustment, physical health, gender role behavior, gender identity/sexual orientation, and education outcomes), parents' psychological adjustment (parental mental health, parenting stress), household-level outcomes (parent-child relationship, couple relationship satisfaction,

family functioning, social support). The detailed definition and explanation of each outcome is as follows.

Children's developmental outcomes

Children's developmental outcomes (children refer to parents' offspring of all ages throughout the article) are typically divided into the following categories: the children's psychological adjustment, physical health, gender role behavior, gender identity/sexual orientation, and education outcomes.

Psychological adjustment

Psychological adjustment is defined as the measure of a child's emotional problems, peer problems, conduct problems, social competence, hyperactivity, self-worth, and overall mental health. It is generally assessed through questionnaires filled out by either the child, parent, or teacher, such as the Teacher Report Form (TRF; Achenbach, 2000)¹, the Strengths and Difficulties Questionnaire (SDQ; Goodman, 2000)³, the Child Behavioral Checklist (CBCL; Achenbach & Rescorla, 2000; Achenbach, 2001)¹, or the Strengths and Difficulties Questionnaire (SFSDQ; Bourdon et al., 2005)⁴.

Physical health

Physical health is a blanket term referring to not only the child's bodily function, but also to the child's activity limitation and loss of school days due to illness. Thus, in the current review, the prevalence of general health was taken into account and typically measured by assessments such as the Child Health Questionnaire (CHQ)⁵ as well as reports of children's physical health status as measured by semi-structured interviews or self-report data.

Gender role behavior

Gender role behavior refers to behaviors and behavioral characteristics that are regarded by society as appropriate for a certain gender. It includes aspects of personality traits, values, abilities, interests, and behaviors in family or professional activities. Gender role behavior is most commonly measured through the Preschoolers' Activities Inventory (PSAI; Golombok & Rust, 1993)⁶ scale which tends to the children's gender-typical activities, and the choice of toys or games.

Gender identity/ Sexual orientation

Gender identity is defined as an individual's sense of being male or female, whereas sexual orientation is defined as an individual's ability to have strong emotional and sexual attraction to and to form intimate or sexual relationships with members of the opposite or same biological sex. Sexual orientation may differ from external gender identification or may be independent of sexual behavior. There are numerous multidimensional gender identity questionnaires for measuring the two, such as the Kinsey scale of sexual behavior^{7 8}

Educational outcomes

Children's educational outcomes included school progress and academic competence, which can be measured based on current age and the highest grade completed by children as well as measures of standardized tests scores, mean grade retention rates, school graduation probabilities, college enrollment, academic ability, etc.

Parents' psychological adjustment

Parents' psychological adjustment purports to measure parents' mental health and parenting stress and is measured not only through standardized, norm-referenced assessments, such as the Center for Epidemiologic Studies Depression Scale (CES-D; Radloff, 1977)⁹, the Trait Anxiety Inventory (Spielberger, 1983)¹⁰, the K-6 Distress Scale (Kessler et al., 2002)¹¹, and the Brief Symptom Inventory (BSI; Derogatis & Melisaratos, 1983)¹², but also through the Parenting Stress Index-Short Form (PSI; Abidin, 1995)¹³.

Household-level outcomes

Parent-child relationship quality

Parent-child relationship quality is an indicator of either the child or parent's perception of the quality of their relationship. It is typically measured through semi-structured interviews, structured interviews, or standardized observational assessments, such as the Fictional Vacation Task (Grotevant & Cooper, 1985)¹⁴ and the Etch-A-Sketch task (Stevenson-Hinde & Shouldice, 1995)¹⁵.

Couple relationship satisfaction

"Satisfaction" is an "individual's subjective evaluation of a relationship". Thus, couple relationship satisfaction refers to the subjective evaluation of the relationship between husband and wife. It is generally assessed through structured interviews and standardized scales, such as the Dyadic Adjustment Scale (DAS; Spanier, 1976)¹⁶ and the Golombok Rust Inventory of Marital State (Rust et al., 2010)¹⁷, which measure the relationship satisfaction, affection, consensus, cohesion, dyadic adjustment or intimate relationships of couple.

Family functioning

Family functioning refers to the ability of family members to support, communicate, cooperate and help each other, and bear life events and pressure sources together. Levels of family functioning are evaluated using the Family Function Style Scale (FFSS, Trivette et al., 1994)¹⁸, the Family Adaptability and Cohesion Evaluation IV Scale (FACES-IV)¹⁹, or the Family Assessment Device (FAD, Epstein, Baldwin, & Bishop, 1983)²⁰, as well as all instruments that use parent self-reports to measure aspects of family function.

Social support

Social support refers to perceive informal or formal support from other family members, friends/acquaintances, neighbors, or official authorities (e.g., teacher, community doctor, parenting nurse, general practitioner, or psychologist) who are useful to help parents to deal with child rearing problem (e.g., inaccessible services, insufficient support in the adoption process, lack of relevant laws, and lack

of parenting experience). Social support is measured through open-ended interview questions or normal questionnaire, such as the measures of perceived social support from friends and from family (Procidano & Heller, 1983)²¹ and the Parenting and Child Rearing Support Questionnaire (Dekovic et al., 1996)²².

Other outcomes that can not be grouped into themes

Given that for many outcomes cannot be combined, thus we described them using a term entitled "other outcomes". They are children's substance use, parental self-agency, parental school involvement, preschool selection considerations and experiences of school mistreatment, parent-school relationships, etc. We believe that they are necessary and informative though relatively few studies reported those related outcomes.

Supplemental material

Study	Outcome measure		Sexual min	ority		Heterosex	SMD	
Study	Outcome measure	n	M	SD	n	M	SD	- SMD
Farr (2010), 1	1.5–5 years internalizing CBCL	56	42.75	9.80	50	44.03	9.39	-0.13
Farr (2010), 2	1.5–5 years externalizing CBCL	56	45.80	9.49	50	47.21	8.31	-0.16
Farr (2010), 3	1.5–5 years internalizing TRF	56	45.10	8.31	50	45.66	8.97	-0.06
Farr (2010), 4	1.5-5 years externalizing TRF	56	49.73	7.83	50	50.72	9.48	-0.11
Goldberg (2017), 1	T2 internalizing CBCL	107	47.65	2.04	67	49.98	10.53	-0.35
Goldberg (2017), 2	T2 externalizing CBCL	107	48.13	1.64	67	48.28	8.45	-0.03
Averett (2009), 1	1.5–5 years internalizing CBCL	86	5.53	4.26	294	6.79	7.30	-0.19
Averett (2009), 2	1.5–5 years externalizing CBCL	86	7.88	5.06	294	10.28	9.28	-0.28
Baiocco (2018), 1	Prosocial behavior SDQ	195	-4.98	2.62	195	-5.33	2.81	0.13
Baiocco (2018)1 2	Total problem behavior SDQ	195	6.55	4.13	195	8.14	4.72	-0.36
Bos (2007), 1	4–18 years internalizing CBCL	100	5.94	4.40	100	6.61	5.68	-0.13
Bos (2007), 2	4–18 years externalizing CBCL	100	8.37	6.59	100	8.96	6.97	-0.09
Golombok (2014), 1	Conduct problems Parent SDQ	81	2.22	2.08	49	2.90	1.80	-0.34
Golombok (2014), 2	Hyperactivity Parent SDQ	81	4.33	2.45	49	5.18	2.79	-0.33
Golombok (2014), 3	Emotional problems Parent SDQ	81	1.73	2.21	49	1.98	1.77	-0.12
Golombok (2014), 4	Peer problems Parent SDQ	81	1.76	1.71	49	1.51	1.68	0.15
Gartrell (2010), 1	6-18 years internalizing CBCL	78	5.40	5.90	93	5.40	5.60	0.00
Gartrell (2010), 2	6-18 years externalizing CBCL	78	4.10	5.20	93	6.60	7.80	-0.37
Averett (2009), 1	6-18 years internalizing CBCL	69	6.94	7.18	935	6.81	7.06	0.02
Averett (2009), 2	6-18 years externalizing CBCL	69	8.57	9.78	935	11.45	11.70	-0.25
McConnachie (2021), 1	Internalizing SDQ	68	5.94	4.83	43	5.40	1.54	0.14
McConnachie (2021), 2	Externalizing SDQ	68	8.20	5.44	43	8.96	6.68	-0.13
Bos (2018), 1	Total problem behavior SDQ	95	5.58	5.55	95	5.65	4.55	-0.01
Bos (2010), 2	Global self-worthg PCSC	63	-3.16	0.39	68	-3.14	0.41	-0.05

Bos (2010), 3	Social competence PCSC	63	-2.96	0.44	68	-2.99	0.40	0.07
Calzo (2019), 1	Six-item version of SFSDQ	296	2.42	1.94	20807	1.81	2.88	0.21
Bos (2015), 1	Self-esteem RSES	51	-3.18	0.50	51	-2.94	0.43	-0.51
Bos (2015), 2	Social anxiety SIAS	51	1.79	0.54	51	2.00	0.71	-0.33
Bos (2015), 3	Conduct problems YSR	51	3.10	2.73	51	4.67	3.75	-0.48

7. Table S4b. Data and outcome measures of each study included in quasi meta-analysis for parental mental health

C41	0-4	;	Sexual min	ority		Heterosex	– SMD	
Study	Outcome measure	n	M	SD	n	M	SD	- SMD
Gelderen (2018), 1	The Edinburgh Postnatal Depression Inventory	198	4.37	2.94	82	4.55	2.92	-0.06
Gelderen (2018), 2	The State-Trait Anxiety Inventory— adult version	198	33.16	7.48	82	33.45	7.69	-0.04
Golombok (2014), 1	The Edinburgh Depression Scale	81	5.06	3.57	49	5.94	4.1	-0.23
Golombok (2014), 2	The Trait Anxiety Inventory	81	34.93	8.49	49	36.70	8.98	-0.20
Goldberg (2017), 1	The Center for Epidemiologic Studies Depression Scale	107	0.46	0.39	67	0.48	0.41	-0.05
McConnachie (2021), 1	Anxiety and depression scores	68	21.11	6.66	43	21.85	7.94	-0.10
Farr (2020), 1	The Brief Symptom Inventory	112	0.30	0.26	97	0.29	0.24	0.04
Calzo (2019), 1	The K-6 Distress Scale	296	4.81	6.91	20807	2.65	5.77	0.37

8. Table S4c. Data and outcome measures of each study included in quasi meta-analysis for parenting stress

Chida	Outcome measure		Sexual min	ority		Heterose	- SMD	
Study	Outcome measure	n	M	SD	n	M	SD	SMD
Farr (2017), 1	Short Form PSI (Abidin, 1995)	103	66.99	16.94	81	65.26	14.69	0.11
Gelderen (2018), 1	Short Form PSI (Abidin, 2012)	198	21.78	8.76	82	22.30	5.26	-0.07
Golombok (2014), 1	Short Form PSI/SF (Abidin, 1990)	81	68.23	17.83	49	75.86	19.85	-0.41

Bos (2018), 1	Perceived problems in the parent–child relationship PSQ	95	1.45	0.47	95	1.51	0.46	-0.13
Bos (2018), 1	Perceived parental competency PSQ	95	1.53	0.67	95	1.47	0.61	0.09
Bos (2016), 1	3 items to assess the stress of parenting	95	2.16	0.78	95	1.89	0.52	0.41

9. Table S4d. Data and outcome measures of each study included in quasi meta-analysis for parent-child relationship

C41	Outcome maggire		Sexual mine	ority		Heterosex		
Study	Outcome measure	n	M	SD	n	M	SD	SMD
Farr (2020), 1	The Inventory of Parent and Peer Attachment (IPPA)	99	4.43	0.48	80	4.49	0.47	-0.13
Bos (2015), 1	Adolescent–parent relationship quality IPPA	51	3.16	0.37	51	3.22	0.46	-0.14
Bos (2015), 2	Parental controlling behavior IPPA	51	3.29	0.79	51	3.38	0.89	-0.11
Bos (2015), 3	Adolescent disclosure IPPA	51	3.18	0.40	51	3.13	0.59	0.10
Bos (2016), 1	one item assessed the parent-child relationship	95	3.69	0.57	95	3.71	0.54	-0.35
Farr (2013), 1	The Coparenting Behavior Coding scale-supportive	54	2.82	0.61	50	2.87	0.56	-0.08
Farr (2013), 2	The Coparenting Behavior Coding scale -undermining	54	-1.44	0.38	50	-1.67	0.37	0.61
Golombok (2014), 1	Expressed warmth	81	3.84	0.85	40	3.66	0.76	0.22
Golombok (2014), 2	Sensitive responding	81	2.87	0.69	40	2.69	0.66	0.26
Golombok (2014), 3	Enjoyment of play	81	3.29	0.74	40	3.14	0.77	0.20
Golombok (2014), 4	Amount of interaction	81	2.55	0.54	40	2.35	0.58	0.36

Golombok (2014), 5	Quality of interaction	81	3.3	0.62	40	3.13	0.62	0.27
Golombok (2014), 6	Frequency of battle	81	-3.07	1.15	40	-3.48	1.21	0.35
Golombok (2014), 7	Level of battle	81	-1.68	0.77	40	-1.65	0.77	-0.04
Golombok (2014), 8	Disciplinary indulgence	81	-1.39	0.72	40	-1.64	0.66	0.35
Golombok (2014), 9	Disciplinary aggression	81	-1.21	0.67	40	-1.38	0.63	0.26
Golombok (2014), 10	Child responsiveness	81	5.75	0.69	40	5.65	0.95	0.13
Golombok (2014), 11	Parent responsiveness	81	6.41	0.62	40	6.28	0.64	0.21
Golombok (2014), 12	Dyadic reciprocity	81	2.21	0.94	40	2.24	0.93	-0.03
Golombok (2014), 13	Dyadic cooperation	81	2.73	0.96	40	2.65	1.02	0.08
McConnachie (2021), 1	Sensitivity	68	2.78	0.90	43	2.58	1.05	0.21
McConnachie (2021), 2	Warmth	68	4.02	1.22	43	4.09	1.38	-0.05
McConnachie (2021), 3	Interaction quality	68	2.87	0.90	43	2.72	0.98	0.16
McConnachie (2021), 4	Criticism	68	1.91	0.86	43	1.91	1.05	0.00
McConnachie (2021), 5	Parent responsiveness	68	6.28	0.81	43	6.07	0.92	0.24
McConnachie (2021), 6	Child responsiveness	68	6.07	1.10	43	5.97	1.31	0.08
McConnachie (2021), 7	Dyadic reciprocity	68	3.91	1.10	43	3.48	1.31	0.36
McConnachie (2021), 8	Dyadic co-operation	68	5.89	1.46	43	5.88	1.77	0.01

10. Table S4e. Data and outcome measures of each study included in quasi meta-analysis for couple relationship satisfaction

Ctuder	0		Sexual mind	ority		Heterosex	– SMD	
Study	Outcome measure	n	M	SD	n	M	SD	- SMD
Farr (2010), 1	Total relationship adjustment DAS	56	116.71	13.27	50	116.85	13.06	-0.01
Baiocco (2018), 1	Total relationship adjustment DAS	195	115.96	11.58	195	102.59	15.08	0.99
Gelderen (2018), 1	The Golombok Rust Inventory of Marital State	198	-20.41	8.79	82	-22.05	7.35	0.19
Bos (2016), 1	A single question assessed spouse/partner relationship	95	3.16	0.65	95	3.12	0.73	0.06

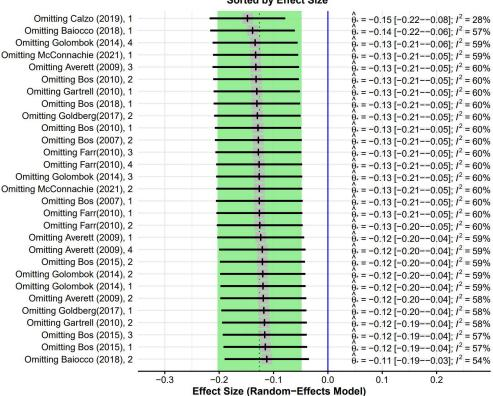
Bos (2007), 1	A subscale of the PSI	100	4.53	0.72	100	4.53	0.78	0.00
---------------	-----------------------	-----	------	------	-----	------	------	------

11. Table S4f. Data and outcome measures of each study included in quasi meta-analysis for family functioning

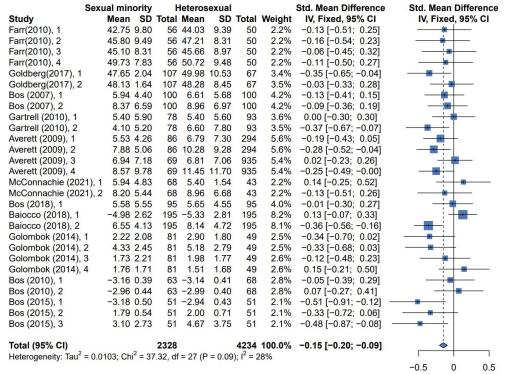
Supplemental material

Study	Outcome measure		Sexual min	ority		Heterosex	– SMD	
Study	Outcome measure	n	M	SD	n	M	SD	SMD
Farr (2017), 1	Family functioning (FAD)	103	-1.74	0.32	81	-1.80	0.35	0.18
Averett (2009), 1	1.5 to 5 Years FFSS total score	86	110.16	11.19	294	111.98	13.85	-0.14
Averett (2009), 2	6 to 18 Years FFSS total score	69	105.49	11.52	935	109.37	14.38	-0.27
Baiocco (2018), 1	Family cohesion	195	2.85	0.77	195	2.34	0.88	0.62
Baiocco (2018), 2	Family flexibility	195	1.99	0.68	195	1.68	0.57	0.49
Farr (2010), 1	Parenting Discipline (PS Total)	56	-2.53	0.46	50	-2.60	0.46	0.15

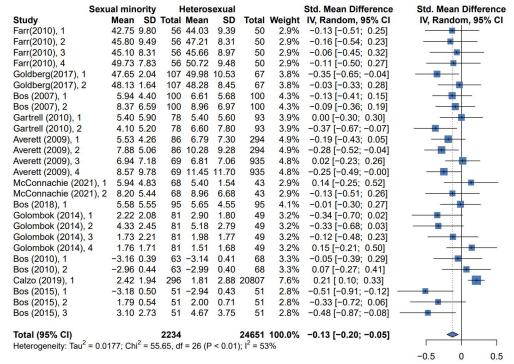
12. Figure S5a. Sensitivity analysis for children's psychological adjustment Sorted by Effect Size



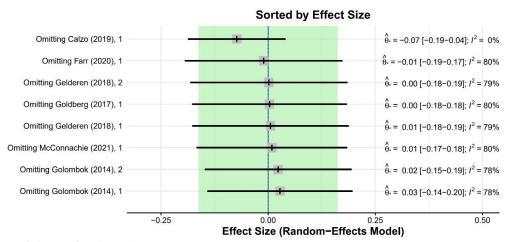
Omitting Calzo (2019):



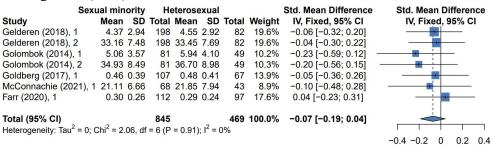
Omitting Baiocco (2018):



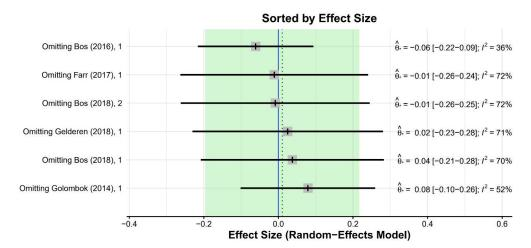
13. Figure S5b. Sensitivity analysis for parental mental health



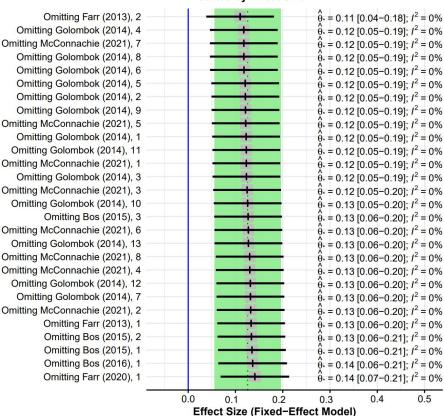
Omitting Calzo (2019):



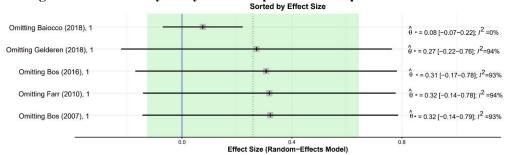
14. Figure S5c. Sensitivity analysis for parenting stress



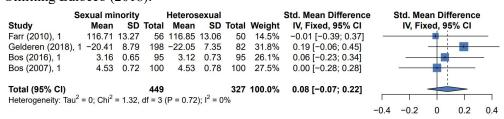
15. Figure S5d. Sensitivity analysis for parent-child relationship Sorted by Effect Size



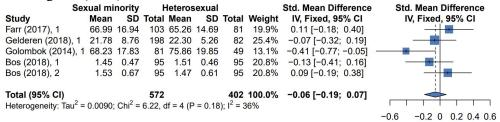
15. Figure S5e. Sensitivity analysis for couple relationship satisfaction



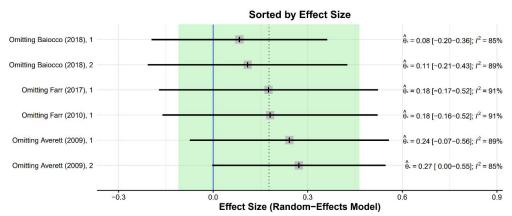
Omitting Baiocco (2018):



Omitting Bos (2016):



17. Figure S5f. Sensitivity analysis for family functioning



Omitting Baiocco (2018):

8	Sexual mi	inority	- /	Heteros	sexual			Std. Mean Difference	Std. Mean Difference
Study	Mean	SD	Total	Mean	SD	Total	Weight	IV, Random, 95% CI	IV, Random, 95% CI
Farr (2017), 1	-1.74	0.32	103	-1.80	0.35	81	24.5%	0.18 [-0.11; 0.47]	
Averett (2009), 1 110.16	11.19	86	111.98	13.85	294	28.6%	-0.14 [-0.38; 0.10]	
Averett (2009), 2 105.49	11.52	69	109.37	14.38	935	28.2%	-0.27 [-0.52; -0.03]	-
Farr (2010), 1	-2.53	0.46	56	-2.60	0.46	50	18.7%	0.15 [-0.23; 0.53]	
Total (95% C	1)		314			1360	100.0%	-0.04 [-0.26; 0.17]	
Heterogeneity:	$Tau^2 = 0.02$	83; Chi ²	$^{2} = 7.03$	3, df = 3	P = 0.0	7); $I^2 =$	57%		
									-0.4 -0.2 0 0.2 0.4

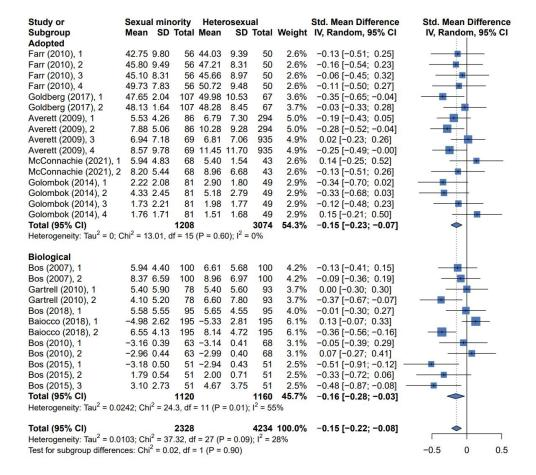
Omitting Averett (2009):

Se	xual min	ority	H	eterose	exual			Std. Mean Difference	Std. Mean Difference
Study	Mean	SD	Total	Mean	SD	Total	Weight	IV, Random, 95% CI	IV, Random, 95% CI
Farr (2017), 1	-1.74	0.32	103	-1.80	0.35	81	23.2%	0.18 [-0.11; 0.47]	 •
Baiocco (2018),	1 2.85	0.77	195	2.34	0.88	195	29.3%	0.62 [0.41; 0.82]	<u> </u>
Baiocco (2018),	2 1.99	0.68	195	1.68	0.57	195	29.4%	0.49 [0.29; 0.69]	-
Farr (2010), 1	-2.53	0.46	56	-2.60	0.46	50	18.0%	0.15 [-0.23; 0.53]	
Total (95% CI)			549				100.0%		
Heterogeneity: Ta	$u^2 = 0.03$	29; Ch	i ² = 8.3	39, df =	3 (P =	0.04);	$I^2 = 64\%$		1 1 1
									-0.5 0 0.5

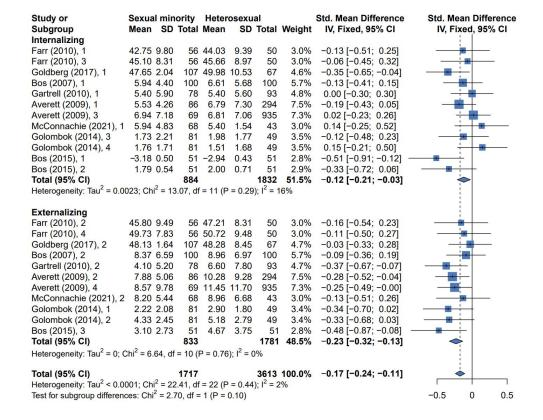
0.5

18. Figure S6. Subgroup analysis for children's psychological adjustment

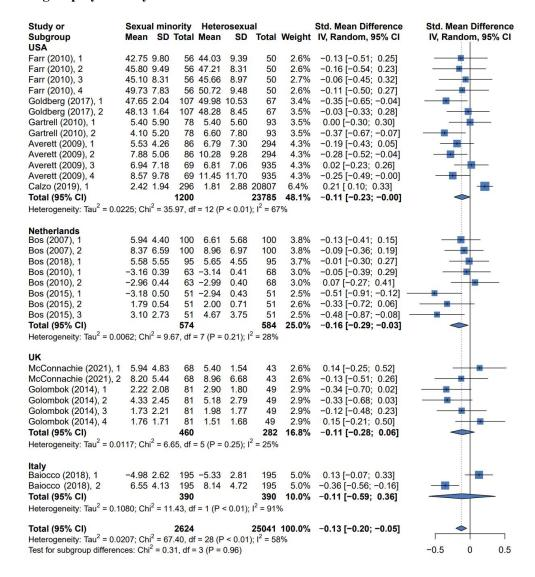
Subgroup by the access to child (adopted or biological)



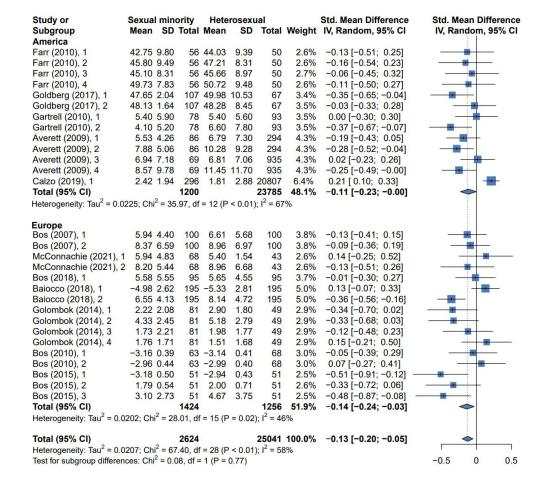
Subgroup by types of behavioral problems (internalizing or externalizing)



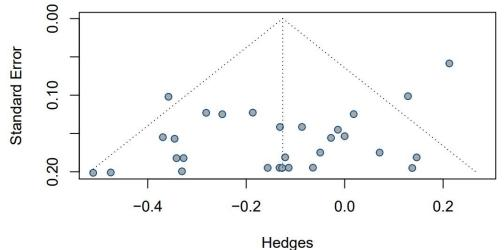
Subgroup by country



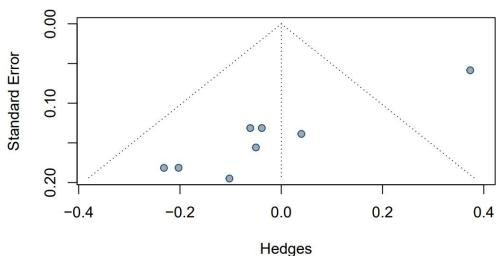
Subgroup by region



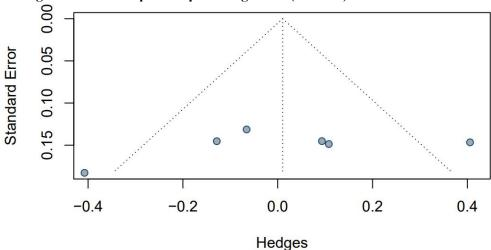
19. Figure S7a Funnel plot for children's psychological adjustment (P < 0.05)



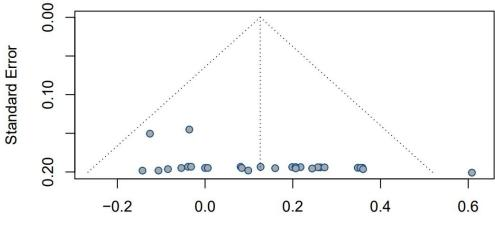
20. Figure S7b Funnel plot for parental mental health (P < 0.05)



21. Figure S7c Funnel plot for parenting stress (P > 0.05)

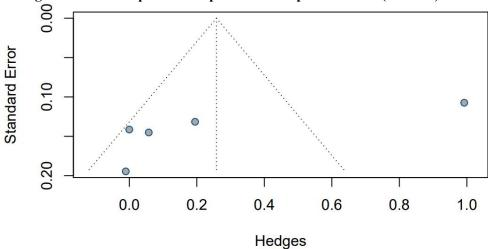


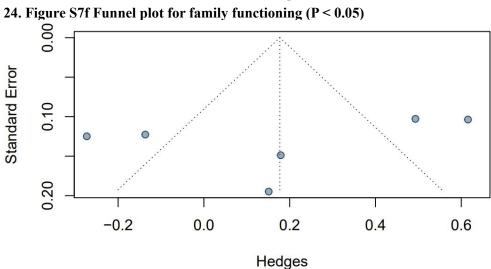
22. Figure S7d Funnel plot for parent-child relationship (P > 0.05)



Hedges

23. Figure S7e Funnel plot for couple relationship satisfaction (P > 0.05)





References (The following references correspond to the citations in Table S3.)

- Achenbach TM, Rescorla LA. *Manual for the ASEBA Preschool forms & profiles*. Burlington: University of Vermont, Research Center for Children, Youth & Families; 2000.
- Farr RH, Forssell SL, Patterson CJ. Parenting and Child Development in Adoptive Families: Does Parental Sexual Orientation Matter? *Appl Dev Sci.* 2010;14(3):164-178. doi: 10.1080/1088691.2010.500958.
- Goodman A, Goodman R. Strengths and Difficulties Questionnaire scores and mental health in looked after children. *Br J Psychiatry*. 2012;200(5):426-427. doi: 10.1192/bjp.bp.111.104380.
- Bourdon KH, Goodman R, Rae DS, Simpson G, Koretz DS. The Strengths and Difficulties Questionnaire: U.S. normative data and psychometric properties. *J Am Acad Child Adolesc Psychiatry*. 2005;44(6):557-564. doi: 10.1097/01.chi.0000159157.57075.c8.
- Crouch SR, Waters E, McNair R, Power J, Davis E. ACHESS The Australian study of child health in same-sex families: background research, design and methodology. *BMC public health*. 2012;12(1):646. doi: 10.1186/1471-2458-12-646.
- Golombok S, Rust J. The Pre-School Activities Inventory: A standardized assessment of gender role in children. *Psychol Assess.* 1993;5(2):131-136. doi: 10.1037/1040-3590.5.2.131.
- 7 Carnaghi A, Anderson J, Bianchi M. On the Origin of Beliefs about the Sexual Orientation and Gender-role Development of Children Raised by Gay-male and Heterosexual Parents: An Italian Study. *Men Masc.* 2018;23(3-4):636-660. doi: 10.1177/1097184X18775462.
- 8 Regnerus M. How different are the adult children of parents who have same-sex relationships? Findings from the New Family Structures Study. Soc Sci Res. 2012;41(4):752-770. doi: 10.1016/j.ssresearch.2012.03.009.
- 9 Radloff LS. The CES-D Scale: A self-report depression scale for research in the general population. Appl Psychol Meas. 1977;1(3):385-401. doi: 10.1177/014662167700100306.
- Spielberger CD, Gorsuch RL, Lushene RE, et al. *Manual for the State-Trait Anxiety Inventory*. Consulting Psychogyists Press: Palo Alto, CA, USA; 1983.
- Kessler RC, Andrews G, Colpe LJ, et al. Short screening scales to monitor population prevalences and trends in non-specific psychological distress. *Psychol Med*. 2002;32(6):959-976. doi: 10.1017/s0033291702006074.
- Derogatis LR, Melisaratos N. The Brief Symptom Inventory: an introductory report. *Psychol Med.* 1983;13(3):595-605. doi: 10.1017/S0033291700048017.
- Abidin RR. Parenting Stress Index: Professional manual (3rd ed.). Odessa, FL: Psychological Assessment Resources. 1995.
- Grotevant H, Cooper C. Patterns of Interaction in Family Relationships and the Development of Identity Exploration in Adolescence. *Child Dev.* 1985;56:415-428. doi: 10.1111/j.1467-8624.1985.tb00116.x.
- 15 Stevenson-Hinde J, Shouldice A. Maternal Interactions and Self-Reports Related to Attachment Classifications at 4.5 Years. *Child Dev.* 1995;66(3):583-596. doi: 10.1111/j.1467-8624.1995.tb00891.x.
- Spanier GB. Measuring dyadic adjustment: New scales for assessing the quality of marriage and similar dyads. *J Marriage Fam.* 1976; 38(1):15-28. doi: 10.2307/350547.
- 17 Rust J, Bennun I, Crowe M, Golombok S. The Golombok Rust Inventory of Marital State (GRIMS). Sexual and Relationship Therapy. 2010; 25(1):48-53. doi: 10.1080/02674658608407680.

- Trivette CM, Dunst CJ, Deal AG, Hamby DW, Sexton D. Assessing family strengths and capabilities. In: Dunst CJ, Trivette CM, Deal AG, eds. *Supporting and strengthening families: Methods, strategies and practices.* 1994:132-139.
- 19 Olson D. FACES IV and the Circumplex Model: validation study. *J Marital Fam Ther.* 2007;37(1):64-80. doi: 10.1111/j.1752-0606.2009.00175.x.
- 20 Epstein NB, Baldwin LM, Bishop DS. THE McMASTER FAMILY ASSESSMENT DEVICE. *J Marital Fam Ther.* 1983;9(2):171-180. doi: 10.1111/j.1752-0606.1983.tb01497.x.
- 21 Procidano ME., Heller K. Measures of perceived social support from friends and from family: Three validation studies. *Am J Community Psychol.* 1983;11(1):1-24. doi: 10.1007/BF00898416.
- Dekovic M, Groenendaal J, Noom M, et,al. Theoretisch kader en opzet van het onderzoek. In: Rispens J, Hermans J, Meeus W, eds. *Opvoeden in Nederland*. Assen, the Netherlands: VanGorcum. 1996;81:6-28. https://doi.org/10.1007/BF03060655.